A contribution to the theory of economic development and the demographic transition: fertility reversal under the HIV epidemic

Luca Gori^{a,1}, Enrico Lupi^b, Piero Manfredi^c and Mauro Sodini^c

Abstract According to the conventional theory of the demographic transition, mortality decline has represented the major trigger of fertility decline and sustained economic development. In Sub-Saharan Africa (SSA), the HIV/AIDS epidemic has had a devastating impact on mortality, dramatically reversing the long-term positive trend in life expectancies in high HIV-prevalence countries. Moreover, SSA is experiencing a delayed and slower fertility transition compared to other world regions and there is growing empirical evidence highlighting the potential for a paralysis, or even a reversal, of the fertility transition in countries with severe HIV epidemics. This work builds on a UGT-like general equilibrium model combined with HIV spread, where mortality endogenously feeds back into fertility and education decisions. The model supports the evidence of an HIV-triggered fertility reversal in SSA via the fall in education and human capital investments due to increased adult mortality, which eventually breaks the switch from quantity to quality of children. Fertility reversal is predicted to be more likely to occur in countries experiencing severe HIV epidemics, and its effects may persist even under successful scenarios of HIV control. These results suggest that the alarming possibility of a paralysis in the fertility transition, which so far has aroused little concern amongst international organisations, e.g., in the last round of UN population projections, should be seriously considered with a view to prioritising policy interventions.

Keywords Sub-Saharan Africa, fertility transition, quantity-quality switch, HIV/AIDS epidemic, human capital accumulation, fertility reversal

JEL Classification J11, J13, O1, O41

¹corresponding author; e-mail: luca.gori@unipi.it or dr.luca.gori@gmail.com.

^a Department of Law, University of Pisa, Via Collegio Ricci, 10, I–56126 Pisa (PI), Italy, e-mail: luca.gori@unipi.itordr.luca.gori@gmail.com.

b Management and Health Laboratory (MeS Lab), Institute of Management and Department EMbeDS, Sant'Anna School of Advanced Studies, Piazza Martiri della Libertà, 33 I-56127 Pisa (PI), Italy, e-mail: enrico.lupi@santannapisa.it or enrico.lupi.mm@gmail.com.

^c Department of Economics and Management, University of Pisa, Via Cosimo Ridolfi, 10, I–56124 Pisa (PI), Italy, e-mail: piero.manfredi@unipi.it (Piero Manfredi), mauro.sodini@unipi.it (Mauro Sodini).

A working paper version of this work, entitled "Can HIV alter the quantity-quality switch and delay the fertility transition in Sub-Saharan Africa?" is available at https://ideas.repec.org/p/zbw/glodps/75.html (GLO Discussion Paper No. 75).

1. Introduction

The current magnitude and shape of populations in industrialised countries have been the outcome of a major process of mortality and fertility decline known as the demographic transition (DT). The DT emerged in Europe after 1750 (Chesnais, 1987; Livi-Bacci, 2017) after a phase of mortality decline that interrupted the long-term stagnation of Western populations around their Malthusian regime, with its high levels of mortality and fertility. Mortality decline, which was responsible for rapid population growth, was later followed (after 1850) by fertility decline, coming to rest (around 1930) on a modern stationary regime at lower levels of fertility and mortality (Chesnais, 1987; Bulatao and Casterline, 2001; Livi-Bacci, 2017). The world's other regions followed their own paths later (Bulatao and Casterline, 2001; Bongaarts and Casterline, 2012). Modern demo-economic theories of the DT emphasise its interplay with the industrial revolution and the related endogenous nature of mortality decline (Kalemli-Ozcan, 2002; Cervellati and Sunde, 2005; Lorentzen et al., 2008; Galor, 2011). The latter triggered fertility decline by promoting investments in education, thus favouring the switch from the precautionary demand for children (quantity), which is typical of the Malthusian regime, to the demand for education (quality), which is typical of the modern regime (Galor, 2011, and references therein), ultimately proving to be a major engine of sustained economic growth and development.

In Sub-Saharan Africa (SSA), which is the poorest setting worldwide also because of the highest mortality burden from infections (Bloom and Canning, 2004; Lorentzen et al., 2008; IHME, 2013; Weil, 2017), mortality decline was halted in the 1980s by the HIV/AIDS epidemic (Fig. 1a) which, in high-prevalence settings, was able to reverse (UN, 2015) the long-term positive trend in life expectancy (Fig. 1b). The memory of HIV and its effect on mortality is projected to persist for a long time (Fig. 1b). For example, in Lesotho, life expectancy at age 15 (e₁₅), which was estimated to have fallen from 53 to 35 yr during 1990-2010, is projected by the UN medium variant to return to its pre-HIV level only by 2060 (Fig. 1b). In addition, the fertility transition in SSA was markedly delayed compared to other world regions which started from similar initial conditions, such as Asia and Latin America (Bongaarts and Casterline, 2012), resulting in several countries for the period 2010-2015 still recording total fertility rates (TFR) of about six (UN, 2015).

However, according to UN data, fertility decline in SSA is stalling or even relapsing (Fig. 1c) (Bongaarts and Casterline, 2012; UN, 2015). Worryingly, the four SSA countries showing the clearest evidence of this phenomenon, namely Botswana, Zimbabwe, Lesotho and Namibia (Fig. 1c), are amongst the countries currently showing the highest HIV prevalence. In addition, the TFR in South Africa, which was fast declining long before 1990, sharply slowed down thereafter when HIV prevalence became substantial. The only country with a high prevalence of HIV not showing evidence of stalling fertility is Swaziland. Notably, on the one hand all the above countries started at the onset of the epidemic (1980) from higher income and lower fertility conditions compared to other SSA countries. On the other, in countries suffering intermediate HIV epidemics (e.g., Tanzania, Malawi, Zambia, Mozambique and Kenya, all experiencing very high fertility at the onset of HIV), fertility decline slowed during 1995-2005 but accelerated thereafter.

Though the reported association between HIV prevalence and stalling fertility does not imply a causal relationship, the possibility that massive AIDS-related adult mortality might compromise major social processes, such as *fertility decline*, is so alarming for Africa's development as to deserve careful consideration. This is pointed out in an article on exceptional SSA adult mortality (Lorentzen et al., 2008), showing that the latter is the main reason for the collapsed economic growth and development in the region via shortening time horizons, increasing risky behaviour and eventually rising fertility: "In our regressions, adult mortality explains almost all of Africa's growth tragedy. This analysis underscores grim forecasts of the long-run economic costs of the ongoing AIDS epidemic." (Lorentzen et al., 2008, p. 81). Nonetheless, this alert is acknowledged neither by observers who pinpointed the SSA anomalous pattern of fertility decline (Bongaarts and Casterline, 2012) nor by the last UN population projections (UN, 2015). Indeed, while UN projections included

AIDS mortality, possible feedback on fertility was deliberately ruled out: "The fertility projections for sub-Saharan Africa follow the general path from high to low fertility observed in other regions." (UN, 2015, p. 19). However, the resulting fertility scenarios appear inconsistent with previously observed trends as well as on conceptual grounds, due to their lack of dynamic plausibility. This is well shown by the UN's projected fertility scenarios for Zimbabwe (Fig. 1d), which seem to postulate a deus ex machina suddenly restoring the right fertility pathway at 2020 while the HIV epidemic is still very much under way.

The general equilibrium macroeconomic investigation of these complex phenomena and, in general, the theoretical investigation of the macro-economic effects of communicable diseases – be they epidemic or endemic – on economic development, is still in its infancy. Most available studies (Corrigan et al., 2005; Momota et al., 2005; Boucekkine and Laffargue, 2010; Ferreira et al., 2011; Bell and Gersbach, 2013; Aksan and Chakraborty, 2014; Azomahou et al., 2016) have focused on epidemic diseases represented as short-term shocks on mortality. The only efforts explicitly modelling the transmission dynamics of infection in a macroeconomic set-up are those of Chakraborty et al. (2010, 2016), who derived a useful equation for infection spread and included it in an OLG framework. However, though these works innovated on the side of the interplay between infectious diseases and economic variables, they disregarded the key fact that a long-term deadly infection, such as HIV/AIDS, will feed back endogenously into individual decisions about fertility (directly) and mortality (indirectly through education investments).

Our objective in this work is twofold. First, we aim to contribute to the macroeconomic literature on infectious diseases by developing a novel general equilibrium Unified Growth Theory (UGT) model (Galor and Weil, 2000; Kalemli-Ozcan, 2002; Galor, 2011) with endogenous fertility, endogenous (child and adult) mortality and HIV spread (Chakraborty et al., 2010, 2016) to investigate the interplay between a deadly epidemic, such as HIV, and economic development in SSA. We develop a UGT-like model along the lines of Galor and Weil (2000) without endogenous technological progress (de la Croix and Doepke, 2003), where the demographic and economic transitions in the absence of HIV are driven by the evolution of adult survival probability, which is endogenously determined by education and HIV prevalence. Adopting a UGT approach is crucial, first of all because it is the natural economic development set-up for analysing the DT, and second because only a general equilibrium long-term analysis including demographic variables can ultimately explain the chain of events induced by the HIV epidemic and its ultimate feedback on fertility. Moreover, by departing from the strains of the recent empirical literature suggesting that HIV has the potential to halt or even reverse the fertility transition in SSA (Yamano and Jayne, 2005; Ueyama and Yamauchi, 2009; Fortson, 2011; Kalemli-Ozcan, 2012; Kalemli-Ozcan and Turan, 2011; Akbulut-Yuksel and Turan, 2013; Chin and Wilson, 2018), we use our framework to show the possibility of an HIV-driven "reversal" of the fertility transition in SSA. The model is parametrised with SSA mortality data putting in appropriate balance the time scales of both the demographic transition and HIV spread. The main aim is to offer theoretical insights into the consequences of two main cases about the effects of HIV in SSA, namely those of (i) a fully uncontrolled epidemic (taken as a benchmark) and (ii) an epidemic brought under control by intervention programmes. In recent years, the AIDS epidemic has finally started to decline in many SSA sites thanks to growing prevention campaigns and the increasing proportion of people accessing antiretroviral therapies (ART) (UNAIDS, 2017). As most policy actions against HIV in SSA have relied so far on international financing (UNAIDS, 2017) either by private or public donors, such as, the Global Fund against AIDS, Tuberculosis and Malaria, we model interventions against HIV as fully exogenous.

Results show that the fertility reversal arising in high HIV-prevalence countries is due to the fall in the (demand for) quality of children (i.e., education) following the decrease in life expectancy of *young adults*, which ultimately positively feeds back on the quantity (precautionary demand) of children (i.e., fertility) at the general equilibrium level. This is at odds with the conclusions obtained in a partial equilibrium framework by Young (2005) and Castro et al. (2015) as well as those of the

general equilibrium setting of Boucekkine et al. (2009), who treated HIV/AIDS as an external shock under exogenous mortality. For example, Castro et al. (2015) provided evidence that HIV negatively affected both the quantity and quality of children in SSA. This is undoubtedly possible in the short term, but it is hardly realistic in a medium-long-term perspective, as it suggests that the quality of children can persistently fall without feeding back on the quantity.

Importantly, the reversal can be masked when the increase in fertility attributable to the epidemic is offset by a decrease in fertility following the decline in the general mortality from causes not attributable to HIV, along the overall ongoing process of mortality transition in SSA (Bongaarts and Casterline, 2012). Moreover, should the reversal hypothesis prove correct, even under the highly effective intervention programmes planned by the WHO for the next fifteen years, fertility might remain high for several decades, compromising development prospects in the region at least in the medium term.

The rest of the article proceeds as follows. Section 2 reviews the empirical literature focusing on the interplay between HIV/AIDS and fertility in SSA. Section 3 builds our UGT macro-dynamic model with AIDS, discussing the key ideas, the modelling assumptions and the main characteristics of individual choices by relating them to the existing UGT literature. Section 4 reports some theoretical results and Section 5 presents the main simulation scenarios. Section 6 further discusses the implications of the main results and outlines possible streams of future research. Section 7 summarises the main conclusions.

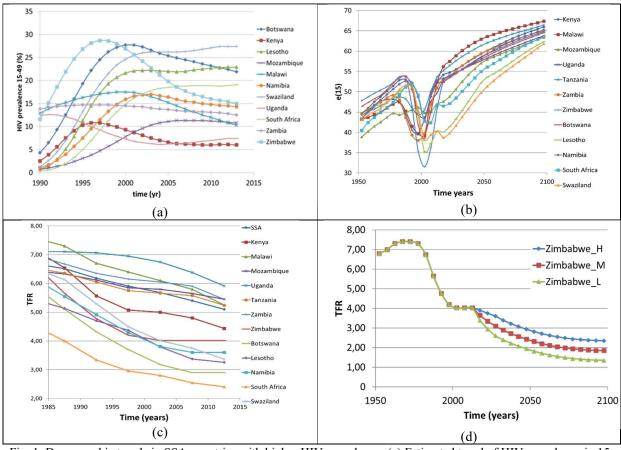


Fig. 1. Demographic trends in SSA countries with higher HIV prevalence: (a) Estimated trend of HIV prevalence in 15-49 yr old individuals (source: UNAIDS, 2017); (b) estimated and projected future evolution of mortality of young adults, as measured by e₁₅, life expectancy at 15 years (source: UN, 2015); (c) estimated trend 1980-2015 in the total fertility rate (TFR), (source: UN, 2015); (d) the case of Zimbabwe: projected future evolution of TFR according to UN projection variants (M="medium", L="low", and H="high") (source: UN, 2015).

2. The empirical literature on the impact of HIV/AIDS on fertility and development in SSA

Given the critical role of fertility decline as an engine of sustained economic development, a major conundrum regards the ultimate impact of HIV on the pace and extent of the fertility transition. Two major opposing positions have emerged in the economic literature, stoking controversy especially as regards the different policy implications involved.

At the one extreme, focusing on South Africa, Young (2005) concluded that AIDS, once brought under control, would allow future generations to enjoy higher welfare than current generations. This scenario, recalling the "world of opportunities after the Black Death" ensuring an epoch of sustained growth in 15th century Europe, would eventually prevail due to the increase in capitaland output-labour ratios triggered by the direct and indirect effects of AIDS-related mortality on the labour supply. This result is based on an econometric analysis supported by a partial equilibrium Beckerian sketch with a quantity-quality trade-off, embedded in a macroeconomic set up \hat{a} la Solow (1956). According to Young, this should hold both in the medium term, due to the mortality of young individuals, and in the long term, due to the fertility decline allowed by the increased female labour market participation. These effects will dominate the main negative effect of HIV i.e., the disruption of human capital. As Young (2005, p. 460) ultimately stated, "The AIDS epidemic is a humanitarian disaster of millennial proportions, one that cries for assistance. It is not, however, an economic disaster." His conclusions, extended in Young (2007) by using household data from Demographic Health Surveys (DHS) and World Fertility Surveys (WFS) for 29 SSA countries, were as follows: "The HIV epidemic is lowering fertility in sub-Saharan Africa... In sum, the behavioural response to the HIV epidemic creates the material resources to fight it." Young (2007,

At the other extreme, Kalemli-Ozcan (2002) noted that SSA countries with high HIV prevalence showed clear symptoms of stalling fertility and falling school enrolment rates, highlighting the potential of HIV to reverse the fertility transition in SSA. This was due to the upward pressure played by AIDS mortality on the precautionary demand for children and to its downward pressure on the demand for children's education. In subsequent studies based on World Bank and Demographic Health Survey (DHS) data, Kalemli-Ozcan and Turan (2011) and Kalemli-Ozcan (2012) were the first to empirically document the hypothesis of the HIV-driven fertility reversal of Kalemli-Ozcan (2002), thereby questioning Young's main conclusions. First, Kalemli-Ozcan and Turan (2011) revisited Young's (2005) regressions on South Africa's data, finding that "the effect of HIV prevalence on fertility turns out to be positive... Simulating Young's model utilizing these new estimates shows that the future generations of South Africa are worse off." (Kalemli-Ozcan and Turan, 2011, p. 61). Second, by using the same data as Young (2007), Kalemli-Ozcan (2012) found that "...the cross-country finding of the negative significant effect of HIV on fertility by Young (2007) is not robust." (Kalemli-Ozcan, 2012, p. 891). In that article, she showed the potential for HIV to reverse the fertility transition in SSA via both a positive direct effect on the quantity of children and a negative indirect effect on the quality of children because of the existence of a negative correlation between HIV prevalence and school enrolment.

Since these seminal contributions, empirical research on this issue¹ has grown rapidly, with many articles supporting one view or other. On the side supporting the reversal hypothesis and/or the detrimental effects of AIDS on Africa's development, Chin and Wilson (2018) recently found for 14 SSA countries that: "...a doubling of HIV prevalence increased TFR by approximately 1.37 births" (Chin and Wilson, 2018, p. 431). Moreover, Juhn et al. (2013), based on DHS data from all over SSA, concluded that: "Together with the results from other papers that document substantial declines in human capital accumulation, the results here suggest that HIV/AIDS is likely to

5

¹ The debate over the conclusions of Young and Kalemli-Ozcan has grown in parallel since the original version of Kalemli-Ozcan (2012) was first published in (2006) as a working paper.

decrease rather than increase future per capita incomes in Africa." (Juhn et al., 2013, p. 851). In Bell and Gersbach (2013) and Fink and Linnemayr (2013), the possibility of an economic collapse following the HIV-induced disruption of human capital was further emphasised. Based on a different argument, Ueyama and Yamauchi (2009) found that Malawian women reacted to the HIV risk by lowering the age at marriage. Their main conclusion was that this has potential for reducing years of schooling and increasing fertility through the longer period of marriage, thereby negatively impacting on human capital formation. Several studies documented evidence of negative effects of HIV/AIDS on educational investments and school participation (Akbulut-Yuksel and Turan, 2013; Kalemli-Ozcan, 2012; Fortson, 2011; Yamano and Jayne, 2005). Yamano and Jayne (2005) showed that AIDS-related adult mortality adversely affected primary school attendance amongst the poor in rural Kenya, with a dramatic gender gap: the probability of girls born into poor households staying at school dropped from 88% to 55%.

As for the articles supporting Young's view, we recall Castro et al.'s (2015) partial equilibrium model providing empirical evidence (based on microdata from rural Malawian families) that HIV risk sizably reduced both quality and quantity of children. Also, Boucekkine et al. (2009), departing from a general equilibrium OLG model with endogenous fertility and exogenous mortality, concluded that AIDS (adult) mortality had an unambiguous negative effect on net fertility in SSA. Finally, Noël-Miller (2003) found evidence (once again from rural Malawi) of reduced childbearing only in older women.

Lastly, some works found negligible or no effects of AIDS mortality on fertility in SSA. These include the studies from Malawi by Shapira (2017) and Durevall and Lindskog (2011, 2016), as well as those (from all over SSA) by Fink and Linnemayr (2008) and Fortson (2009). The studies of Fortson and Durevall and Lindskog ably represent the complexity of the problem also in this case. For example, Fortson documented the lack of significant effects of HIV on fertility, while Durevall and Lindskog identified a range of different interesting effects of HIV on fertility pattern by age (younger versus older women) and by women's sero-status, but showed that the above effects go in opposite directions, such that the overall balance on total fertility is negligible.²

3. The macroeconomic dynamic framework

3.1. The UGT-like model with AIDS: basic assumptions

Besides endogenous fertility, the building block of the model is represented by the assumption of endogenous child and adult survival. Survival probabilities are taken as increasing functions of human capital to reproduce, in the absence of HIV, a regular DT pattern triggered by the interplay of increasing survival, education and fertility, aiming to reflect the pre-AIDS setting in SSA countries where the DT was ongoing prior to HIV onset. In the presence of HIV, these survival probabilities are assumed to scale with infection prevalence to mirror the disruption of human capital caused by AIDS-related mortality on the assumption that all HIV-infected individuals die of AIDS. Unlike previous works on development and the DT, which identified the ultimate trigger of the fertility transition in the decline in *child mortality* (Kalemli-Ozcan, 2002; Doepke, 2005; Fioroni, 2010), our model also predicts a key role played by adult survival. Consequently, we eventually predict the possibility of an HIV-induced fertility reversal due to the upsurge in *adult mortality* caused by AIDS. AIDS mortality reduces people's need to make provision for the future, ultimately eroding resources for education and further human capital growth (Kalemli-Ozcan, 2012).

_

² In addition, there is a long list of contributions addressing specific aspects. For example, Greenwood et al. (2013) developed an economic framework – parametrised on the Malawian AIDS epidemic – for the interplay between short-term sexual relationships, HIV spread and long-term fertility choices. Another critical issue for both HIV control and fertility decline in SSA is that of contraception. Two major efforts focusing on contraception and the fertility transition in industrialised countries were those of Bhattacharya and Chakraborty (2017) and Prettner and Strulik (2017).

We consider an OLG closed economy accounting for fertility, mortality, education and human capital accumulation along the UGT narrative. The economy is populated by a continuum of rational and identical individuals (mothers) of size N_t per generation. Time is discrete and indexed by t = 0, 1, 2, ... and the length of each period is conventionally set at 20 years. The individual's lifetime is divided amongst three periods: childhood/adolescence, young adulthood (or adulthood, which represents the working period) and old age. Newborns of generation t may either die early (that is, before parents can spend time on their education), with probability $1-\Gamma_{t+1}$, or they may survive, with probability $\Gamma_{t+1} \in [0,1]$, thus receiving education (e_{t+1}) according to parents' decisions. As adolescents, they do not make economic decisions and do not work, but can become sexually active and be exposed to HIV infection. If they survive at the onset of adulthood (time t+1), they become economically active. In particular, Γ_{t+1} is assumed to depend positively on the level of human capital available at time t+1 (h_{t+1}) and negatively on the proportion i_{t+1} of HIVinfective parents (representing HIV prevalence amongst adults, which we simply term HIV prevalence), i.e. $\Gamma_{t+1} = \Gamma(h_{t+1}, i_{t+1})$. As adults, they maximise their expected lifetime utility, they may acquire HIV infection, and have a probability $\Pi_{t+1} = \Pi(h_{t+1}, i_{t+1})$ of surviving up to the onset of old age. As for child survival, adult survival positively depends on the existing endowment of human capital and negatively on HIV prevalence. The assumption that child and adult mortality depend endogenously on human capital (through education) follows Blackburn and Cipriani's (2002) argument that a higher education increases individual awareness of healthier behaviours and lifestyles. The endowment of human capital is inelastically supplied to firms in exchange for wage income W_{t+1} per unit of effective labour. The (expected) lifetime utility function captures the individual preferences towards material consumption (c_{t+1}) and the number (quantity) of surviving children (n_{t+1}) during young adulthood, as well as the total human capital of the surviving children during old age. The following relationship holds:

$$n_{t+1} = \Gamma_{t+1} n_t^g, \tag{1}$$

relating the number of born children of generation t (n_t^g) with the resulting number of surviving children, who become economically active at time t+1 20 years later. The size of the young adult population living at time t+1 is $N_{t+1} = n_t N_t = n_{t-1}^g \Gamma_t N_t$.

3.2. Disease transmission

We represent HIV spread by following Chakraborty et al. (2010, 2016), who first proposed a Diamond-like OLG growth model incorporating the temporal diffusion of long-lasting fatal infectious diseases by explicitly representing the transmission process rather than considering a mere mortality shock. This allowed for both intra-generational transmission between young adults and inter-generational transmission between young adults and adolescents (Fig. 2).

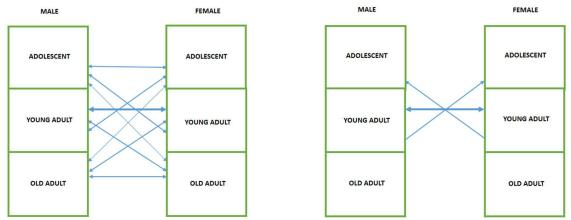


Fig. 2. Mechanism of infection diffusion. Left panel: realistic patterns of HIV heterosexual transmission. Right panel: the stylised mechanism of HIV diffusion considered in Chakraborty et al. (2010, 2016) and used in our model.

Let p_{t+1} be the probability that an HIV-susceptible young adult acquires HIV infection. Following Chakraborty et al. (2016), this can be represented as a function of HIV prevalence amongst individuals of generation t+1, that is

$$p_{t+1} = 1 - (1 - \lambda i_{t+1})^{\mu}, \tag{2}$$

where $0 < \lambda \le 1$ is the constant probability of being infected per sexual partnership with an infected individual and $\mu > 0$ represents the average number of sexual partnerships of a young adult individual during his/her entire adulthood. If the population is large, the prevalence rate at time t+2 amongst young adults converges to the probability of an adult being HIV-infected, i.e. $i_{t+2} = p_{t+1}$. Therefore, ultimately

$$i_{t+1} = 1 - (1 - \lambda i_t)^{\mu}. \tag{3}$$

Eq. (3) describes the *natural history* of HIV in the absence of any control measures.

3.3. The model: individual choices

By normalizing the utility from death to zero, preferences of the representative mother born at time t, becoming economically active at time t+1, are captured by the following inter-temporal (expected) utility function:

$$U_{t+1} = \ln(c_{t+1}) + \rho \ln(n_{t+1}) + z\Pi_{t+1} \ln(n_{t+1}h_{t+2}), \tag{4}$$

where $\rho > 0$ captures the relative taste for children and z > 0 is a scaling parameter tuning the relative degree of altruism. This allows the mother to receive utility (with certainty) from material consumption and the quantity of children during young adulthood, and from the total human capital embedded in all surviving children $(n_{t+1}h_{t+2})$ during old age. The quality of children is represented by their own level of human capital through education. As in Blackburn and Cipriani (2002) and Chakraborty (2004), weighting the flow of utility when old with the adult survival probability Π_{t+1} captures the decision maker's responses to changing mortality and fertility conditions, thereby triggering – in the absence of HIV/AIDS – the child quantity/quality switch and ultimately the demographic transition through the changes in child and adult mortality.³ As we will show below,

³ The key idea of OLG models is to separate individual decisions about the present from those regarding the future. In Diamond (1965) (resp. Chakraborty (2004)), the decision maker draws utility by choosing young and old age material consumption and discounting through a subjective discount factor (resp. adult survival). In Blackburn and Cipriani (2002), the decision maker draws utility from material consumption, the number of children and education when young,

HIV/AIDS – whose dramatic mortality mainly frightens young adults (rather than children) – has the potential to break the quantity/quality switch in SSA, by preventing parents from enjoying any utility flow from educated children and altering the fertility transition.

A t-generation individual choice is made at time t+1 subject to the budget constraint:

$$c_{t+1} = w_{t+1} h_{t+1} \left(m - \frac{\psi n_{t+1}}{\Gamma_{t+1}} - \phi_{t+1} n_{t+1} - e_{t+1} n_{t+1} \right), \tag{5}$$

where m is the time endowment. Eq. (5) implies that material consumption is constrained by the amount of resources available after accounting for the portions of time for giving birth to n_{t+1}^g children (ψ), and raising (ϕ_{t+1}) and educating (e_{t+1}) those who survive (n_{t+1}).

The human capital of each child (h_{t+2}) depends on the human capital already available (h_{t+1}) and their time expenditure in education according to:

$$h_{t+2} = q(x + e_{t+1})h_{t+1}^{\alpha}, \tag{6}$$

where q > 0 and $\alpha > 0$. As $x + e_{t+1} > 0$, it follows that $h_{t+1} \in (0, +\infty)$ for any $t \ge 0$ as $h_1 > 0$ must hold. The term x > 0 guarantees that children's human capital is positive even if parents do not invest in education.

3.4. The model: main characteristics of individual choices and related literature

For clarity, before moving onto the analysis and results, we discuss the previous modelling choices and hypotheses in relation to the existing literature.

3.4.1. Relationships with the debate on economic development and the demographic transition

The core of our model is represented by the utility function (4), which draws inspiration from two main streams of research. The first is the UGT approach proposed by Galor and Weil (2000) and further developed amongst others by Kalemli-Ozcan (2002) and de la Croix and Doepke (2003). The second was initiated by Blackburn and Cipriani (2002) and Chakraborty (2004), stressing the importance of adult mortality on economic development. In the former, the representative individual enjoys (lifetime) utility, besides material consumption, from total human capital embedded in all surviving children. In this case, child survival emerges as the trigger of the quantity/quality switch. In the latter, the main ingredient is the survival of the decision maker (parent), which in least developed and developing economies becomes the principal individual discount factor related to future decisions. To sum up, our model builds on a UGT set-up generating the demographic transition in the absence of HIV/AIDS and includes Blackburn and Cipriani (2002) and Chakraborty (2004) endogenous survival of adults to capture the key demographic effects of HIV on economic development in SSA.

3.4.2. The HIV equation

From Eq. (3) we assumed a fully exogenous dynamics of HIV in the absence of control. This contrasts with Chakraborty et al. (2016), who related infection spread to agents' rational behaviour. Expressed otherwise, our agents do not choose their risky sexual behaviour by relating it to AIDS prevalence. This can be coarsely justified based on epidemiological arguments and the socio-

and from material consumption, number of children and leisure when old, by discounting through the (net) adult survival. In the UGT framework, the decision maker enjoys utility from material consumption when young and total human capital embedded in all children surviving when old. In all these settings present and future variables are different goods in possibly different (states of the) worlds, thus requiring appropriate discounting.

economic context prevailing in SSA during most of the HIV epidemic i.e., at least up to the AIDSmortality peak around 2005. As for the first point, we recall that the entire HIV incubation period is asymptomatic, i.e., individuals remain in good health during the entire period in which they can acquire or retransmit the infection to others. Pairwise, population level information on HIV prevalence is typically unavailable in SSA. As for the second, we felt it was unreasonable to assume that agents from SSA countries, which is the poorest region worldwide (World Bank, 2016), could rationally choose their own private health investments for HIV prevention, given their utility function and budget constraint. In other words, we assumed that essentially all resources available to the family are expected to be used for upbringing and education purposes, leaving little room for private health prevention investments. Clearly, these arguments are far from satisfactory. For example, as regards the first argument, even if seropositive individuals are healthy and unaware of their sero-status, nonetheless they will observe, in their community, friends or neighbours falling sick and dying at increasing rates. So they must necessarily form some belief about the underlying causes of death. There is nonetheless evidence suggesting that, for a long time, SSA agents did not behave rationally towards sexual behaviour and the AIDS risk. This has been pointed out to the demographic community since the discussion of the "context of sexual behaviour in SSA" by Caldwell et al. (1989). Further evidence has accumulated since then. For example, based on Malawi data, Peters et al. (2008) stress that people's understanding of mortality and AIDS is entrapped in beliefs that blind them to the consequences of rational behaviour: "To expect [radical transformation in sexual and related practices would be to misrepresent the capacity of people living in severely stressed situations to 'choose' to completely change well-established practices" (Peters et al., 2008, p. 663). A second line of thinking (Epstein, 2007) stresses that the effectiveness of individual behaviour is considerably weakened by social norms and the practice of multiple sexual partners in various areas of SSA.⁴ Undoubtedly, risky sexual behaviour changed slowly in several SSA areas despite the AIDS threat: for example, the first robust evidence of substantial sexual behaviour change in Zimbabwe dates back not prior to 2010 (Halperin et al., 2013). Be things as they may, the adopted hypothesis might magnify the effect of an uncontrolled HIV epidemic on child quantity and quality, and therefore on fertility reversal. Nonetheless, given the stated complexities, we felt that following Occam's razor parsimony principle, there remained a useful departure point to be removed in future works. Consistently, we preferred (Section 5) to also model interventions against HIV/AIDS in the form of exogenous policies aimed at raising HIV awareness, in the form of a time-dependent transmission probability.

3.4.3. About AIDS mortality

A key hypothesis is that seropositive parents survive their entire young adulthood and suddenly die of AIDS at the onset of old age, being therefore in the position to bring up, look after and educate their surviving children, thus enjoying utility from them. We believe that this assumption is reasonable in view, first of all, of the long incubation period of HIV/AIDS, which means that a parent who acquires the infection at age say 25, might still be seropositive and therefore in good health at age 35 (as discussed in Section 3.2). However, the representative mother living in a high HIV-prevalence community has seen her survival probability, which had been steadily increasing for many decades, dramatically fall in a span of 15 years. Therefore, the mother knows that she has quite a high probability of dying of AIDS (embedded in her utility function as a discount factor) at the onset of old age, thereby missing the utility she would enjoy from the human capital of children in the last part of her life.

3.4.4. The resulting notion of altruism

⁴ We thank an anonymous reviewer for having pointed out works by Epstein (2007) and Peters et al. (2008).

The argument in Section 3.4.3 can also be discussed in relation to altruism. In this regard, there is a strand of literature acknowledging an entire spectrum of possible specifications of this hypothesis. This spectrum ranges from pure egoism (Galor and Weil, 1996), meaning that parents are selfish and draw (lifetime) utility from the number of children (child "quantity", which generates the precautionary demand for children in the standard Diamond-like OLG model), to pure altruism (Barro, 1974; Barro and Becker, 1989; Becker et al., 1990), implying that parents' lifetime utility depends, amongst other things, on the number and utility of children. The utility function adopted in this article can belong to the notion of "impure altruism" (Andreoni, 1989), symmetrically valuing both quantity and quality of children, as embedded in Eq. (4), or alternatively "warm-glow altruism" simultaneously accounting for altruistic and egoistic (or selfish) motivations for giving to others.⁵

4. Theoretical results

4.1. Solution of the individual problem

Maximisation of the utility function (4) with respect to consumption, the number of children and the time spent in education, subject to the budget constraint (5), the rule (6) for human capital accumulation and the condition $c_{t+1} > 0$, gives the solution to the individual optimisation programme. This solution can be either interior ($e_{t+1} > 0$) or on the corner ($e_{t+1} = 0$). The interior solution is:

$$e_{t+1} = \frac{z\Pi_{t+1}}{\rho\Gamma_{t+1}} [\Gamma_{t+1}(\phi_{t+1} - x) + \psi] - x, \qquad (7)$$

$$n_{t+1} = \frac{m\rho\Gamma_{t+1}}{[\Gamma_{t+1}(\phi_{t+1} - x) + \psi](1 + \rho + z\Pi_{t+1})},$$
(8)

$$c_{t+1} = \frac{m w_{t+1} h_{t+1}}{1 + \rho + z \Pi_{t+1}}, \tag{9}$$

provided that 1) $\Pi_{t+1} > \overline{\Pi}_{t+1}$, where

$$\overline{\Pi}_{t+1} = \overline{\Pi}(h_{t+1}, i_{t+1}) := \frac{\rho x \Gamma_{t+1}}{z [\Gamma_{t+1}(\phi_{t+1} - x) + \psi]},$$

is the threshold value of the adult survival probability (from Eq. (7)) ensuring that education is strictly positive at the interior equilibrium, and 2) $\Gamma_{t+1}(\phi_{t+1}-x)+\psi>0$ must hold to guarantee that

the precautionary demand for children is strictly positive at the interior equilibrium. If $\Pi_{t+1} \leq \Pi_{t+1}$, the solution of the individual optimisation programme is on the corner and it is given by:

$$e_{t+1} = 0,$$
 (10)

$$n_{t+1} = \frac{m\Gamma_{t+1}(\rho + z\Pi_{t+1})}{(\phi_{t+1}\Gamma_{t+1} + \psi)(1 + \rho + z\Pi_{t+1})},$$
(11)

$$c_{t+1} = \frac{m w_{t+1} h_{t+1}}{1 + \rho + z \Pi_{t+1}}.$$
 (12)

⁵ In relation to this point, an anonymous reviewer of the Journal pointed out to us that the utility function in (4), which implies that parents enjoy an altruistic return from the time they experience with their offspring, is akin to Becker and Mulligan's (1997) notion that the discount rate (here effective discount on intergenerational utility) is shaped by the

[&]quot;the propinquity of future pleasures" (Becker and Mulligan, 1997, p. 734).

The interior solution (7)-(9) and the corner solution (10)-(12) are in line with those obtained by Galor and Weil (2000), de la Croix and Doepke (2003, 2004), Zhang and Zhang (2005), Fioroni (2010), Yakita (2010) and Constant (2018). The individual optimal behaviour can be interpreted (see Yakita, 2010) by comparing marginal benefits and marginal costs of education (*ceteris paribus*) versus those of giving birth to an extra child. The marginal benefit of additional education is represented by the marginal utility of child quality, that is $\frac{\partial U_{t+1}}{\partial h_{t+2}} \frac{\partial h_{t+2}}{\partial e_{t+1}} = \frac{z\Pi_{t+1}}{x + e_{t+1}}$, and the

corresponding marginal opportunity cost is $\frac{\partial (w_{t+1}h_{t+1}e_{t+1}n_{t+1})}{\partial e_{t+1}} = w_{t+1}n_{t+1}$. The marginal benefit of giving birth to an extra child is represented by the marginal utility of child quantity (fertility), that is $\frac{\partial U_{t+1}}{\partial n_{t+1}} = \frac{\rho + z\Pi_{t+1}}{n_{t+1}}$, and the corresponding marginal opportunity cost is given by the partial derivative of the lifetime budget constraint (5) with respect to n_{t+1} , which is given by $w_{t+1}h_{t+1}\left(\frac{\psi}{\Gamma_{t+1}} + \phi_{t+1} + e_{t+1}\right)$. Therefore, comparison of marginal benefits and costs of child quality and

child quantity at the optimum means that parents will be indifferent if $\frac{z\Pi_{t+1}}{x+e_{t+1}} = w_{t+1}h_{t+1}n_{t+1}$ and

 $\frac{\rho + z\Pi_{t+1}}{n_{t+1}} = w_{t+1}h_{t+1}\left(\frac{\psi}{\Gamma_{t+1}} + \phi_{t+1} + e_{t+1}\right) \text{ hold, respectively. Now, indifference between educating or not}$

educating a child involves comparison between the previous two equalities at $e_{t+1}=0$. The indifference condition holds when $\Pi_{t+1}-\overline{\Pi}_{t+1}=0$. If $\Pi_{t+1}-\overline{\Pi}_{t+1}>0$, the parent's net returns in terms of enjoying a higher future utility from well-educated children during her old age is positive and she prefers to invest in child quality rather than having more children. If $\Pi_{t+1}-\overline{\Pi}_{t+1}<0$, the parent's net returns in terms of enjoying a higher future utility from well-educated children during her old age is negative and she prefers to invest in child quantity by changing the precautionary demand for children at $e_{t+1}=0$.

Regardless of HIV, this result highlights the existence of an endogenous mechanism allowing the switch from a low development regime, where both fertility and mortality (of children and adults) are "high" and the rate of human capital accumulation is low, to a high development regime, where education is positive, the rate of human capital accumulation is higher and hence both fertility and mortality (of children and adults) are set on a steadily declining path of demographic transition.

To sum up, our analysis shows the existence of a critical threshold value of adult survival probability $(\overline{\Pi}_{t+1})$ below which individual behaviours entrap the economy in its corner solution, where a positive relationship exists between fertility and adult survival. In this regime, individuals have no incentive to start investing in child quality and any external shocks in the standard of living temporarily increasing adult survival will simply be reflected in higher fertility, therefore implying a Malthusian relationship (this result resembles Tabata, 2003 and Fioroni, 2010, who found a positive relationship between fertility and human capital in the low development regime). This is because in the case of no education an increase in human capital raises adult survival prospects, allowing parents to live longer and expand the amount of resources for childrearing. Indeed, the related opportunity cost is lower than the opportunity cost of additional education, such that providing education to their children is still expensive relative to parents' income. On the other

12

⁶ The optimality conditions are also sufficient despite the non-convexities of the optimisation programme. This is because the condition $\rho + z\Pi_{t+1}(1-\alpha) > 0$ is always satisfied (see de la Croix and Doepke, 2003, for details).

hand, above $\overline{\Pi}_{t+1}$ individual behaviours let the economy lie on its interior development trajectory where a negative (resp. positive) relationship appears between fertility (resp. education) and adult survival. In this regime, an individual has an incentive to invest in child quality and increasingly reduces the precautionary demand of children as he/she becomes richer. The reason for the switch from quantity to quality of children depends on the higher probability of receiving a utility inflow in old age due to increasing adult survival. The main effect for the next period output is a higher level of human capital due to a larger investment in education. Besides the standard dependence of quality and quantity of children on child survival, which is the cornerstone of the UGT narrative allowing the main stylised facts of the DT to be captured (Doepke, 2005; Fioroni, 2010), we stress here the existing unambiguous relationship between education and adult survival and between fertility and adult survival.

Once HIV is introduced into the model, adult survival obviously also reflects HIV prevalence. The resulting feedback of AIDS-related mortality of adults on both the quality and quantity of children on demo-economic transition in SSA is the main feature of our modified UGT model and will be discussed later. Following Cervellati and Sunde (2005), the present work represents a theoretical attempt to emphasise the role of adult survival (of the decision maker or parent) as a key factor for fertility transition. Results are also in line with Soares (2005), who emphasised the role of (child and adult) mortality in affecting individual incentives to have children (fertility) and being one of the determinants of the process of long-term growth and development.

4.2. Production

The production of final output (Y_t) occurs under perfect competition according to the technology $Y_{t+1} = H_{t+1} + \theta L_{t+1}$ that can also be written as $Y_{t+1} = (h_{t+1} + \theta) L_{t+1}$, where $H_{t+1} = h_{t+1} L_{t+1}$ is the aggregate stock of human capital (or total human capital of adult individuals), where

$$L_{t+1} = \left(m - \frac{\psi n_{t+1}}{\Gamma_{t+1}} - \phi_{t+1} n_{t+1} - e_{t+1} n_{t+1}\right) h_{t+1} N_{t+1} \text{ is the labour input and } \theta \ge 0 \text{ is a parameter capturing}$$

workers' productivity. By normalising the price of output to one, profit maximisation means that labour is paid according to its marginal product, that is $w_{t+1} = h_{t+1} + \theta$. Unlike Chakraborty et al. (2010, 2016), who considered a model with physical capital, we deliberately ruled out any negative feedback of HIV on labour productivity not only because HIV-infected individuals are asymptomatic and in good health until they develop full-blown AIDS (as stated above), but especially because (in our model) the wage only affects material consumption and it has no effects on education, fertility or the dynamics of the system (as in de la Croix and Doepke, 2003). As regards the assumption of perfect substitutability of the inputs, we departed from the formulation of Chakraborty et al. (2010) that adds to the Cobb-Douglas production function (including physical capital and labour) a component representing natural endowment (land and animals), mimicking low-resource settings such as SSA. The technology used here represents a parsimonious version that slightly modifies their function by replacing the Cobb-Douglas term by a component only dependent on human capital. This is because we wanted to stress the primary effect of HIV/AIDS, namely the disruption of human capital through additional mortality, and the possibility of (a reversal of) the quantity/quality switch induced by the epidemic. Including total human capital in the production function is in line with Cervellati and Sunde (2005, p. 1655): "...human capital is a central factor of production, and at the same time helps to improve the longevity and productivity of future generations." Clearly, we could use a more standard technology e.g., Cobb-Douglas (as in Galor and Weil 2000), that is $Y_{t+1} = AH_{t+1}^{\alpha}X_{t+1}^{1-\alpha}$, where $X_{t+1} = \theta L_{t+1}$ (for sufficiently large θ , consumption will be above one, and the utility will never be negative), but this would not affect our main findings. This is because the dynamics of the economy result only from human capital

accumulation and HIV spread, and neither of these variables depend on the wage rate, which only affects material consumption (see Eqs. (7)-(9) and (10)-(12)). Therefore, using a production function including either perfect or imperfect substitutability between factor inputs has no influence. We also recall that a purely human-capital-dependent technology is central in the Boserupian mechanism, where skills acquired from learning-by-doing increase human capital and represent the key factor for agricultural economies to escape from the Malthusian trap in the demographic tradition (Boserup, 1981).⁷

4.3. General equilibrium

By using the solution of the individual problem (Eqs. (7)-(9) or (10)-(12)) together with Eq. (6) describing human capital accumulation, we obtain the following two-dimensional map describing the evolution of human capital and HIV prevalence over two subsequent periods, which completely characterises the dynamics of the economy:

$$h_{t+2} = \begin{cases} qxh_{t+1}^{\alpha} & \text{if} \quad \Pi_{t+1} \leq \overline{\Pi}_{t+1} \\ \frac{qz\Pi_{t+1}[(\phi_{t+1} - x)\Gamma_{t+1} + \psi]}{\rho\Gamma_{t+1}} h_{t+1}^{\alpha} & \text{if} \quad \Pi_{t+1} > \overline{\Pi}_{t+1} \end{cases}$$

$$i_{t+2} = 1 - (1 - \lambda i_{t+1})^{\mu}$$

$$(13)$$

Remark 1. In the absence of HIV $(i_t = 0)$, the model becomes:

$$h_{t+2} = \begin{cases} qxh_{t+1}^{\alpha} & \text{if} \quad \Pi_{t+1} \le \overline{\overline{\Pi}}_{t+1} \\ \frac{qz\Pi_{t+1}[(\phi_{t+1} - x)\Gamma_{t+1} + \psi]}{\rho\Gamma_{t+1}} h_{t+1}^{\alpha} & \text{if} \quad \Pi_{t+1} > \overline{\Pi}_{t+1} \end{cases}, \tag{14}$$

where $\Pi_{t+1} = \Pi(h_{t+1}, 0)$, predicting convergence towards either a low development regime or a high development regime depending on the relative size of adult survival, which in turn depends only on human capital (education) in that case.

Importantly, the UGT literature, whose main goal is to explain the fertility transition, has pinpointed different channels based on different thresholds. Such thresholds have been identified in terms of technological progress (Galor and Weil, 2000), in terms of individual heterogeneity (de la Croix and Doepke, 2003), in child survival (Kalemli-Ozcan, 2002; Fioroni, 2010) or in the individual's ability to acquire human capital (Cervellati and Sunde, 2005).

The natural history of HIV in the absence of any control measures (Eq. (3)) is summarised in the following proposition (of which we omit the easy proof).

Proposition 1. Eq. (3) always has an infection-free steady-state equilibrium ($i_t = 0$), which is globally asymptotically stable if $\mu\lambda < 1$. For $\mu\lambda > 1$ a unique and epidemiologically meaningful steady-state equilibrium with infection present (a so-called endemic equilibrium) appears ($i^* < 1$), which is globally asymptotically stable.

14

⁷ Adding endogenous technological progress, which is the main ingredient in Galor and Weil (2000) to achieve a unified story of industrialisation and the demographic transition, is not necessary to determine an endogenous fertility transition triggering the switch from low to high development regimes. Therefore, we believe that our model represents an alternative, parsimonious, formulation – resulting from endogenous adult mortality – of the UGT narrative. This adds up to the existing explanations of long-term development such as the assumption of individual heterogeneity used by de la Croix and Doepke (2003).

Remark 2. The threshold parameter $\mu\lambda$ in Proposition 1 has a convenient epidemiological interpretation: since μ represents the number of different sexual partners of the representative agent during his/her sexually active life and λ represents the transmission probability per single sexual partnership, the product $\mu\lambda$ represents the expected number of new infections caused by a single infective agent during her entire sexually active life provided all her partners are susceptible to infection. The ensuing interpretation is that the infection can become endemic only if it is "reproductive", i.e. each infective agent causes more than one secondary lifetime infection. Consequently, according to epidemiological and demographic jargon, the product $\mu\lambda$ represents the basic reproduction number of the pathogen.

Given that the HIV equation is independent of other variables, the dynamics of HIV follows Proposition 1. Therefore, in the below-threshold case $\mu\lambda < 1$, as HIV eventually goes extinct ($i_t \rightarrow 0$), the *medium-long-term* dynamics of the economy is essentially the one described by (14), where $i_t = 0$. Here, by medium-long-term we mean a period of time such that the infection has reached its steady-state equilibrium (be this the extinction or the endemic steady state), but all the remaining demographic and economic variables – which are affected by the dynamics of HIV – are still in their transient phase. By contrast, in the above-threshold case $\mu\lambda > 1$ HIV will eventually approach its long-term steady-state equilibrium i^* . This in turn means that all relevant demoeconomic variables depending on HIV prevalence will obey a medium-long-term pathway depending only on i^* . In particular, when HIV has achieved its endemic steady-state equilibrium i^* , the medium-long-term dynamics of the survival functions $\Pi_{t+1} = \Pi(h_{t+1}, i_{t+1})$ and $\Gamma_{t+1} = \Gamma(h_{t+1}, i_{t+1})$ in the absence of any control measures are: $\Pi_{t+1} = \Pi(h_{t+1}, i^*)$ and $\Gamma_{t+1} = \Gamma(h_{t+1}, i^*)$. Consequently, the medium-long-term form of human capital accumulation as described in (13) is the following:

$$h_{t+2} = \begin{cases} qxh_{t+1}^{\alpha} & \text{if} \quad \Pi_{t+1} \leq \overline{\Pi}(h_{t+1}, i^{*}) \\ \frac{qz\Pi_{t+1}[(\phi_{t+1} - x)\Gamma_{t+1} + \psi]}{\rho\Gamma_{t+1}} h_{t+1}^{\alpha} & \text{if} \quad \Pi_{t+1} > \overline{\Pi}(h_{t+1}, i^{*}) \end{cases}$$
(15)

Remark 3. The previous discussion shows that with HIV at its endemic equilibrium ($i_t = i^*$), the medium-long-term behaviour of the economy depends on the magnitude of i^* . Ceteris paribus, regarding human capital accumulation, if the economy were already on its interior path, the development conditions could either worsen (at low levels of endemicity) or even be brought back to the poverty trap (at high levels of endemicity).

5. Simulation scenarios of the impact of AIDS on fertility

This section describes the parametrisation, including the effects of interventions (subsection 5.1), adopted to generate the scenarios concerning the impact of an uncontrolled HIV epidemic (5.2) and the effects of an exogenous intervention programme (5.3).

5.1. Model parametrisation

5.1.1. Functional forms for child and adult survival

Consistent with the hypotheses of Section 3.1, we modelled the child survival probability Γ_{t+1} as follows:

$$\Gamma_{t+1} = \Gamma_{t+1}^{NA} (1 - \delta i_{t+1}), \tag{16}$$

where Γ_{t+1}^{NA} represents the child survival probability in the absence of HIV and $0 < \delta \le 1$ is the conditional probability that a child of HIV-infected parents is vertically transmitted at birth, such that δi_{t+1} is the probability of a child being born infected (and dying soon after). The adopted functional form for Γ_{t+1}^{NA} is as follows:

$$\Gamma_{t+1}^{NA} := \Gamma_{pre} + (\Gamma_{post} - \Gamma_{pre}) \frac{b \ln(1 + h_{t+1})}{1 + b \ln(1 + h_{t+1})},$$
(17)

where Γ_{pre} , $\Gamma_{post} \in [0,1]$ are, respectively, child survival at birth in the Malthusian regime prevailing before mortality decline and child survival at birth in the modern regime at the end of the mortality transition (Galor, 2005, 2011), and b>0 is a parameter tuning the shape of the mortality transition along the growth of human capital. The functional form (17) depicts a pattern of increasing child survival during the mortality transition (in the absence of HIV), departing from its Malthusian level Γ_{pre} and eventually approaching its modern level Γ_{post} by the end of the mortality transition.

Similarly, the probability Π_{t+1} is modelled as follows:

$$\Pi_{t+1} = \Pi_{t+1}^{NA} (1 - i_{t+1}), \tag{18}$$

where Π_{t+1}^{NA} represents the adult survival probability in the absence of HIV, which is assumed to take the following form:

$$\Pi_{t+1}^{NA} := \Pi_{pre} + (\Pi_{post} - \Pi_{pre}) \frac{B \ln(1 + h_{t+1})}{1 + B \ln(1 + h_{t+1})}, \tag{19}$$

where, Π_{pre} , $\Pi_{post} \in [0,1]$ and B > 0 have the corresponding meaning of Γ_{pre} , Γ_{post} and b in Eq. (16).

Finally, the cost of raising children is represented by an increasing function of human capital accumulation as in (17) and (18), that is:

$$\phi_{t+1} = \phi_{pre} + (\phi_{post} - \phi_{pre}) \frac{\ln(1 + h_{t+1})}{1 + \ln(1 + h_{t+1})}.$$
(20)

5.1.2. Intervention programmes against HIV by external donors

Intervention programmes against HIV are modelled by an exogenous reduction in the transmission probability per partnership λ (it would be equivalent to intervening on the number of sexual partners μ). As discussed in the Introduction, this is motivated by the fact that the vast majority (up to 90% of AIDS funding in low-income countries in 2013, UNAIDS, 2017) are paid for through external financial donations. The chosen approach can capture a range of different medical treatments, e.g. anti-retroviral, with the potential to reduce individual infectivity, as well as non-medical interventions, e.g. aiming to increase awareness of HIV risk and favour spontaneous behaviour changes, such as reducing the number of sexual partners and increasing the use of condoms. We believe that this is a good compromise between realism and the simplicity of the theoretical framework adopted. Indeed, a more realistic description of the complex set of interventions against HIV (to prevent new infections) and against AIDS (to treat the sick) would require a much more detailed modelling set-up. The intervention is introduced at time t=T and the evolution of λ is modelled in the simplest possible way, that is:

$$\lambda_{t} := \begin{cases} \lambda & \text{if} \quad t < T \\ \lambda_{c} & \text{if} \quad t \ge T \end{cases}$$
 (21)

where λ represents the HIV transmission probability in the absence of any interventions and $\lambda_c < \lambda$ represents the corresponding probability after a control programme initiated at time t = T. In what follows, we will focus on a fully successful control $\mu \lambda_c < 1$, which will bring the HIV epidemic on an extinction path according to the first part of Proposition 1.

5.1.3. Parameter assignment

Parametrisation was carried out to broadly match the main quantitative traits of the demographic transition and HIV spread in SSA. To this end, we attempted to pursue the following three subgoals: namely (A) coarsely reproducing the scale of fertility and mortality transition in SSA; (B) matching HIV prevalence data; (C) keeping in a reasonably correct empirical balance the relative time scales of the epidemic and of the fertility transition.

Demographic parameters were assigned from UN data for SSA (UN, 2018) in order to (i) reproduce the range of TFR decline during the fertility transition in SSA, departing from a pre-transitional level of about 6 and ending at about 2 (i.e., the replacement level) in line with UN projections medium variant (UN, 2016), and (ii) the pre- and post-transitional levels of the survival probabilities Π_{pre} , Π_{post} and Γ_{pre} , Γ_{post} in (17) and (19);

Parameters (μ , λ) of the HIV equation (2) were assigned to bound *at equilibrium* (in the absence of any intervention) the range of prevalence levels observed in the adult population in medium-high prevalence SSA countries, according to UNAIDS last estimates (UNAIDS, 2017). This was motivated by the fact that in most cases such estimates showed a constant trend for several years before 2015 (Fig. 1a). We considered the following idealised scenarios in terms of the HIV equilibrium prevalence (i^*): "low": $i^* = 0.1$, "medium": $i^* = 0.15$, "high": $i^* = 0.2$, "very high": $i^* = 0.3$.

Summary information about model parameters is reported in Tab. 1. Parameter values were either borrowed from the literature or assigned for simulation purposes.

| Parameter | Description | Value | Source |
|-------------------------|--|--------|--|
| μ | Average number of sexual partnerships of a young adult individual throughout the young adulthood phase | 500 | Assigned to match predicted equilibrium prevalence and UNAIDS estimates. |
| λ | Transmission probability of HIV per sexual partnership in the absence of control measures | 0.0022 | Assigned to match predicted equilibrium prevalence and UNAIDS estimates. |
| δ | Probability that a new-born is vertically transmitted from HIV-positive parents. | 0-0.25 | Chakraborty et al. (2010, 2016); WHO (2016) |
| Z | Relative degree of individual's altruism | 70 | Assigned to match pre-transition level of TFR, UN (2015) |
| ρ | Parent's taste for children | 2.04 | Assigned to match pre-transition level of TFR, UN (2015) |
| m | Time endowment of households | 5 | Simulation |
| θ | Coefficient capturing natural endowment of rural economy | 8 | Simulation |
| Ψ | Time cost of bearing a child | 0.002 | Simulation |
| $oldsymbol{\phi}_{pre}$ | Parameter regulating pre-transition time cost of rearing a child | 0.394 | UN (2015), UNAIDS (2016) |
| ϕ_{post} | Post-transition time cost of rearing a child | 0.475 | Haveman and Wolfe (1995), de la Croix and Doepke (2004) |
| v | Speed of change of the time cost of rearing | 1/8 | Simulation |
| Γ_{pre} | Parameter tuning pre-transition child survival probability | 0.1381 | UN (2015) |

| Γ_{post} | Post-transition child survival probability | 0.9 | UN (2015) |
|-----------------|---|--------|-------------------------------|
| b | Speed of child mortality transition | 1 | Simulation |
| $\Pi_{\it pre}$ | Parameter tuning pre-transition adult survival probability | 0.5767 | UN (2015) |
| Π_{post} | Post-transition adult survival probability | 1 | UN (2015) |
| В | Speed of adult mortality transition | 1 | Simulation |
| α | Relative weight of parental human capital in the production of children's human capital | 1 | de la Croix and Doepke (2004) |
| q | Coefficient of the human capital technology | 0.6 | de la Croix and Doepke (2004) |
| x | Level of automatic transmission of human capital | 0.34 | Simulation |
| λ_c | Transmission probability of HIV per sexual partnership after control measures have been enacted | 0.0018 | Simulation |

Tab. 1. Summary information about assignment of model parameters; t denotes time in OLG units i.e., it represents the length of an OLG time (set to 20 years in the model). Values of Π_{pre} , Π_{post} and Γ_{pre} , Γ_{post} were assigned to match the corresponding observed probabilities to survive from age 20 to age 40 (for a person alive at age 20), and from birth to age 20, respectively.

5.2. Simulation scenarios: the benchmark case of an uncontrolled HIV epidemic

In the absence of HIV, our model predicts the onset of fertility transition – with the escape from the poverty trap – and its gradual completion as an endogenous response of education investments to the increase in survival of both children and young adults. This is represented by the S-shaped TFR decline from about six to a replacement level slightly in excess of 2 (the black curve represented on the left axis in Fig. 3, both panels). Though in section 3 we focused on female fertility, meant as the average number of daughters of a representative mother during her adult phase in the absence of mortality, here we prefer to refer to total fertility and focus more intuitively on the trend of the TFR.

We initialise the HIV epidemic for $\mu\lambda > 1$ along Section 5.1.3 by assuming that the economy already lies on its development trajectory with a strictly positive level of education. The onset and growth of HIV reduces adult survival (by way of AIDS mortality) and therefore impacts negatively on education and human capital, and ultimately brings fertility up along the direct effect shown in Eqs. (7) and (8), as well as along the general equilibrium feedback effects due to the overall dynamics of the economy. We also point out that, in principle, nothing prevents HIV bringing a growing economy back to its corner solution, that is on its pre-transitional underdevelopment path. However, as this seems to require higher levels of HIV prevalence than those observed so far in SSA, we will rule out this case from subsequent simulations.

The HIV epidemic in the absence of control takes off and gradually approaches its equilibrium prevalence i^* , where it persists thereafter (the four coloured curves depicted on the right axes in Fig. 3, both panels). The two panels of Fig. 3 can be mutually contrasted to mirror the empirically documented variability in the stage of the fertility transition of SSA countries at the onset of large HIV epidemics. In this regard, the left panel depicts a situation where the epidemic began at an advanced stage of the fertility transition (TFR about 3.5), such as for South Africa, while the right

-

⁸ Given the effects of HIV on mortality, it would be trivial to initialise the epidemic in the corner solution of the individual problem. We note, however, for countries already lying in their poverty trap, HIV might represent a further dramatic barrier to economic development.

panel depicts a situation where the epidemic began at an early stage of the transition (TFR still in the range 5-6), such as for Kenya.⁹

The impact of a persistent uncontrolled HIV epidemic on the fertility transition in SSA would be dramatic (Fig. 4), with fertility reaching levels well above the replacement threshold. For high endemic levels of HIV, the TFR eventually stalls on levels higher than three children per woman. Moreover, medium-high HIV epidemics have the potential to cause a sharp reversal in the fertility transition pathway. Two main qualitative scenarios emerge depending on whether the onset of HIV occurred either at an advanced or at an earlier stage of the fertility transition as in Fig. 3. In the former case, at the onset of HIV the TFR has already experienced most of its decline. The reversal occurs through a marked increase in TFR which essentially remains constant thereafter. Instead, in the latter case the TFR shows a temporary relapse, after which it resets on a declining path. This is because the fertility decline triggered by mortality progress from causes of deaths other than HIV had already initiated, so that there remains considerable room for further reductions in fertility attributable to such causes.

Importantly, the HIV-induced fertility relapse is not a full reversal in the clock of history with fertility returning to its pre-transitional level. The range of the fertility relapse is indeed strictly bounded by the relapse in the mortality of adults, which is only one of the two components of the fertility transition, the other being the decline in child mortality, which is only slightly affected (at the aggregate level) by HIV.

The causation chain (illustrated in Fig. 5 for the scenario of HIV onset at an advanced stage of the fertility transition, as in Fig. 3 and Fig. 4, left panel) goes as follows: (a) AIDS mortality breaksdown the long-term declining trend in adult mortality, which suddenly upturns (Fig. 5, left panel); (b) the upturn in adult mortality reverses the positive trend on education investments (Fig. 5, central panel); (c) the collapse in education investment sets the growth rate of human capital at lower levels, which are insufficient to further fuel the quantity-quality switch, and therefore to further promote fertility decline (Fig. 5, right panel). Note that at its long-term equilibrium in the absence of intervention the model, which had been calibrated on data from Lesotho, mirrors the observed drop in the survival probability Π_{t+1} from more than 90% in the pre-HIV period to less than 65% in proximity of the most dramatic phase of the epidemic in 2005 (Fig. 6). Note also that the observed trajectory in Fig. 6 shows a gradual relapse after 2010 due to the onset of interventions against HIV, while the predicted curve in the left panel of Fig 5 just stabilises because no intervention is assumed.

⁹ Here, we briefly explain how we attempted to achieve our goal illustrated in Section 5.1.3 to get an adequate relative matching between the time scales of the demographic transition and HIV spread in SSA. By their very nature, theoretical OLG models (with only two or three generations), while acknowledged as powerful and insightful on the qualitative side, are indeed well-known to be quantitatively inaccurate about real—world time scales, for reasons that are intrinsic to the model structure. For instance, in relation to the time scales of demographic and fertility transitions, the deepest dynamic investigation of Galor and Weil's (2000) UGT model, namely Lagerlöf (2006), has suggested a duration of the fertility transition in the range of 50-100 OLG periods each lasting 20 years (that is, 1000-2000 years!). In this regard, the fertility transition in Fig. 3 was parametrised to deploy itself in a span of about 100 OLG periods. Moreover, we parametrised the HIV epidemic to reach its maximal prevalence in the absence of control in a span of 30-70 OLG periods. In relative terms, this is a rather faithful representation of the duration of the HIV epidemics, which started in SSA in the early 1980s, compared to that of the fertility transition, which debuted in SSA with a variable timing since 1950, and expected to be complete by 2100 according to UN projections. In addition, this keeps the maximal HIV prevalence in the realistic range 10-30 per cent as observed in most HIV-afflicted SSA countries.

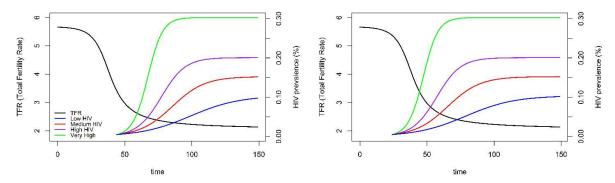


Fig. 3. The predicted trajectories of SSA fertility in the absence of HIV (left axis) and of HIV prevalence (right axis) under uncontrolled HIV epidemics of different intensity. Left panel: the onset of HIV occurs at an advanced stage of the fertility transition. Right panel: the onset of HIV occurs at an earlier stage of the fertility transition.

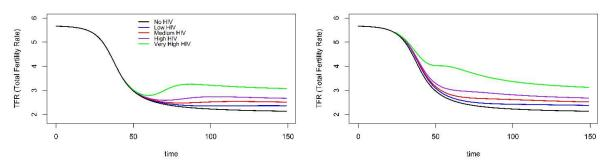


Fig. 4. Potential impact of uncontrolled HIV epidemics on the fertility transition in SSA for different levels of HIV endemic equilibrium prevalence (i^*). Left panel: the HIV onset occurs at an advanced stage of the transition. Right panel: the HIV onset occurs at an earlier stage of the transition.

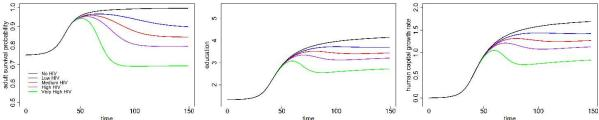


Fig. 5. Fertility reversal in SSA under an uncontrolled HIV epidemic for different levels of HIV endemic equilibrium prevalence. Temporal trends of: adult survival probability Π_{t+1} (left panel), education e_{t+1} (central panel), growth rate of human capital h_{t+1} (right panel).

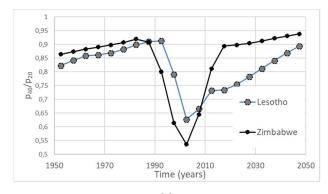


Fig. 6. Observed trend of the survival probability Π_{t+1} that a (female) individual who just entered young adulthood survives until entering old age in Zimbabwe and Lesotho, 1950-2015. The function Π_{t+1} was estimated by the conditional survival probability p_{40} / p_{20} , where p_x represents the survival function up to exact age x (source: UN 2018).

5.3. Simulation scenarios: the effects of interventions

The analysis in the previous section described a useful theoretical benchmark against which to ground the predicted effects of the current realistic scenarios of HIV control (WHO, 2013; UNAIDS, 2017) on fertility. We now report the implications of exogenous interventions noted in Section 5.1. For the sake of simplicity, we only consider interventions able to eventually eliminate HIV, and compare the effects of different timings, contrasting an *early* intervention, initiating shortly before the epidemic has reached its equilibrium prevalence, with a few delayed interventions (Fig. 7). We hypothesise that the time span needed to bring HIV to elimination from the intervention onset is roughly comparable with the time span that the epidemic took to reach its peak (Fig. 7, left panel), which in SSA lasted approximately two-three decades (UNAIDS, 2017). The fact that it is hopeless to eliminate HIV more rapidly is motivated, on the one hand, by the large proportions of current seropositive individuals still unaware of their own health status that might remain infective for decades in the absence of large-scale screening, and, on the other, by the fact that effective anti-retroviral therapies will extend the duration of the sero-positive period for treated individuals (WHO, 2016).

For brevity, we report predictions of controlled HIV scenarios (Fig. 7) just focusing on the case of late HIV onset (Fig. 3, Fig. 4, left panel). Bringing HIV under full control (Fig. 7, left panel) will gradually remove obstacles to investments in education, such that the TFR will eventually settle on its replacement level (Fig. 7, right panel). Nonetheless, even under the early intervention scenario, the time span needed to bring HIV to elimination, has the potential to delay the completion of fertility transition. Obviously, this scenario could substantially worsen in the presence of delays in the effectiveness of interventions (right panel).

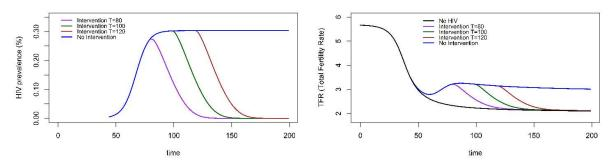


Fig. 7. HIV onset at an advanced stage of the fertility transition. Temporal trend of HIV prevalence (left panel) and total fertility (right panel) under different effective intervention programmes able to eventually achieve HIV elimination. The intervention programmes differ in the timing of initiation (t=80,100,120).

6. Implications of the results and further discussions

This article tackled a major unresolved question about economic development, namely the impact of HIV/AIDS on the fertility transition in Sub-Saharan Africa. Indeed, in some SSA countries suffering large HIV epidemics, where life expectancies fell dramatically in the early phase of the epidemic and are also projected to return to pre-HIV levels only by 2060 (UN, 2015), fertility decline is now stalling (UN, 2015), and there is also evidence of negative effects on investments in

education (see the discussion in Section 2). We built a parsimonious UGT-like set-up: (i) to reassess the ultimate impact of HIV on SSA fertility in its natural (general equilibrium) economic modelling context of the fertility transition (Galor and Weil, 2000, Galor, 2005, 2011); (ii) to serve as a theoretical benchmark for the empirical evidence on the HIV-induced fertility reversal in SSA (Kalemli-Ozcan and Turan, 2011; Kalemli-Ozcan, 2012); (iii) to prioritise future economic interventions in countries suffering large HIV epidemics from a more general social perspective; (iv) to shed light on the economic theory of fertility with unambiguous predictions on demo-economic outcomes that HIV or, generally speaking, long-term deadly epidemics may generate on the welfare of future generations.

The adopted parametrisation represented the relative time scales of the HIV epidemic and the fertility transition in a correct empirical balance. In the absence of HIV, the model predicts (as in the standard UGT) the completion of the fertility transition as an endogenous response to the decline in both child and adult mortality, which in turn promotes investments in education and ultimately the reduction in fertility via the quantity-quality switch. This switch – triggered by adult survival – allows a shift from a low development regime (no education) to a high development one (positive education). In the former (low adult survival), increasing human capital increases adult survival but the parent chooses to spend more resources on raising children rather than educating them. This is because the parent is poorly educated and the opportunity cost of raising children is lower than the opportunity cost of education, such that providing intra-family education is expensive relative to the parent's income. In the latter (high adult survival), the parent chooses to invest in education as the marginal benefit of educating children (the rate of return of human capital) outweighs the marginal cost of raising them. Thus, better educated parents choose to reduce their precautionary demand for children by devoting resources to additional education.

In the presence of a large uncontrolled HIV epidemic (that is, yielding an endemic prevalence in the adult population above 15-20%), HIV has the potential to prevent the completion of the fertility transition. Reversals in the fertility trajectory are more likely to emerge in countries where the onset of HIV occurred at a later stage of the fertility transition. The critical triggering factor of the fertility reversal was the AIDS-related increase in adult mortality, which reduced the parents' investment in children's education and therefore prevented the quantity-quality switch. The underlying mechanism is at odds with that generally acknowledged as the driving factor of fertility transitions, i.e. the fall in *child mortality*, as pointed out by Kalemli-Ozcan (2002) and Doepke (2005).

Our results also showed that the fertility reversal persists under rather realistic hypotheses (WHO, 2016; UNAIDS, 2017) about AIDS control. Although the achievement of HIV full control would eventually remove the obstacles to the completion of the fertility transition, the timing with which control measures will be enacted becomes critical. Indeed, any delay in controlling HIV would not only allow the direct negative effects of the epidemic (namely, its large mortality burden) to persist, but it might also cause fertility to remain persistently high due to the drop in private investments in education. In addition, the persistence of high fertility would promote continued population growth, therefore losing protracted periods potentially favourable to economic development. In relation to this, the timing of effective interventions is hard to predict for SSA, especially in view of the large number of seropositive individuals unaware of their sero-status (WHO, 2016; UNAIDS, 2017). This is aggravated by the fact that effective anti-retroviral therapies have the well-known shortcoming of increasing the infective period.

We believe that the relationships between HIV, education and fertility theoretically inferred here should be carefully considered from the policy standpoint considering the evidence supporting the reversal hypothesis.

The present model should be considered as a starting point whose primary goal was to develop a framework for the impact of HIV on fertility in SSA using a UGT-like set-up. Consequently, we disregarded other possible channels of influence of HIV on fertility that have been considered in the various literatures (epidemiologic, demographic, economic, etc.) ranging from the lower fecundity observed in sero-positive women to the long-term positive general equilibrium effect of higher

mortality on women's labour participation, etc. In future works, it will also be important to consider more flexible representations of HIV intervention programmes, taken here as fully exogenous to mimic external donations by international organisations, by also including endogenous policies. ¹⁰

Further extensions of the present model should include, for instance, saving and the accumulation of physical capital. This was deliberately avoided here to mirror SSA economies, which show the lowest aggregate saving (World Bank, 2016), the highest income inequality (IMF, 2015), and the least-developed political and financial systems worldwide (Easterly and Levine, 1997). Inclusion of physical capital would allow to capture also the impact of the HIV/AIDS on labour productivity, as in Chakraborty (2010, 2016). This hypothesis might become relevant under successful HIV control allowing good health survival of full-blown AIDS individuals. Accounting for heterogenous agents may allow also capturing the heterogeneity between HIV and AIDS individuals and the issue of HIV-related orphan-hood (Bell and Gersbach, 2013).

Our last remark deals with the general issue of the factors triggering the fertility transition within the UGT framework. In our formulation, regardless the presence of HIV, the fertility transition (and its reversal) is triggered by the interplay of total human capital embedded in surviving children (Galor and Weil, 2000) and adult survival (Chakraborty, 2004). This is captured by the last addendum in the utility function in Eq. (4), that is $z\Pi_{t+1}\ln(n_{t+1}h_{t+2})$. In particular, the total human capital $n_{t+1}h_{t+2}$ attributes the same "weight" to large families with low educated children, as in preindustrial societies (where children produced income in the "backyard"), and to small families with high educated children, as in industrialised societies (where large levels of urbanisation prevent children from being income producers). Therefore, taking the total human capital of the surviving children and discounting it by the parent's adult survival, Π_{t+1} , represents a highly parsimonious dynamic formulation of the conditions for a quantity/quality switch in a mortality-evolving setting. From this standpoint, we felt to be compelled to combine Galor and Weil with Chakraborty to have an "optimal" setting to study the fertility transition and its interplay with HIV/AIDS.

7. Conclusions

"Development occurs only if people make provision for the future. If they see no future, there is no growth." (Lorentzen et al., 2008, pp. 81-82). All successful stories of economic development were triggered by mortality decline that in turn promoted fertility decline, thus making resources available for investments in education and fuelling a virtuous circle of sustained economic growth and development (Becker et al., 1990; Kalemli-Ozcan, 2002, 2003; Fogel, 2004; Doepke, 2005; Galor, 2005, 2011; Soares, 2005; Tamura, 2006; Cervellati and Sunde, 2011; Livi-Bacci, 2017; Fiaschi and Fioroni, 2019).

Despite its very poor health conditions, with the highest death toll of communicable diseases worldwide, first from malaria and TB (Bloom and Canning, 2004; WHO, 2016), SSA experienced continued (though slow) mortality decline until the onset of HIV/AIDS in the late 1970s. In high-prevalence countries, HIV rapidly became and was, until very recently, the leading cause of mortality (IHME, 2013; UNAIDS, 2017), and was able to overturn the increasing trend in life

_

¹⁰ This has been initiated in a companion paper (Gori et al., 2019) based on a standard Diamond-like OLG setup (with no child quantity/quality trade-off), focusing primarily on the analysis of a spectrum of interventions where the exogenous international support to fight HIV/AIDS is gradually replaced by an endogenous, fully internal, response of the government of the afflicted country. The differences between the two manuscripts are substantial, ranging from the modelling framework to the design of policy interventions. Indeed, the present work goes along the lines of the UGT, where the demographic dimensions (child survival, adult survival and fertility) are endogenous with the aim of linking the effects of (general and AIDS-related) mortality on the economic reproduction of the family and their ultimate feedback on the fertility transition. From this standpoint, the model was set up? to generate (endogenous) mortality and fertility transitions in the absence of HIV to evaluate a possible HIV-induced fertility reversal.

expectancy by dramatically changing the value of the discount factor of the quantity/quality tradeoff.

Possibly due to its dramatic mortality burden (see Lorentzen et al., 2008), SSA is the only region worldwide where the fertility transition is still dramatically delayed (Bongaarts and Casterline, 2012). Therefore, the possibility that HIV might paralyse, or even reverse, the fertility transition by severely delaying it for several further decades, is somewhat alarming. This is because persistent high fertility would promote continued population growth, therefore causing the loss of entire epochs potentially favourable to economic development.

The controversial empirical evidence, with several field studies supporting the reversal hypothesis (Kalemli-Ozcan, 2012), while others suggest that HIV is favouring fertility decline (Young, 2005), might be seriously detrimental because of the dramatically different policy implications that the two positions implicitly promote. In Young's scenario, where future SSA generations will be better off than current ones, the implicit policy recommendation is no intervention. On the contrary, in the reversal scenario, where the fertility transition might be delayed for several decades even in the presence of effective HIV control, there seems to be only one possible policy recommendation, namely that maximum control effort should be made right now, without delays, and prioritising those high-prevalence countries experiencing long-lasting effects of AIDS-related mortality. A first candidate would then be, for instance, Lesotho, where life expectancy is predicted to return to the pre-HIV level by 2060 (Fig. 1 and Fig. 6) and where UN fertility data (UN, 2016) show clear symptoms of fertility stalling (Fig. 1). In this context, SSA generations will have faced for about one century a dramatically larger mortality burden than in the pre-AIDS era. The complexities of HIV interventions, as well documented by the controversial Uganda "success story" (Green et al., 2006; Shafer et al., 2008), or the fact that the first well documented decline in HIV prevalence in Zimbabwe is very recent (Halperin et al., 2013), should again call for caution in handling such an emergency.

We fear that denying the potential consequence of the fertility reversal would be as dangerous as the "denialism" of the aetiological link between the HIV virus and the AIDS disease, originated by Duesberg's (1996) book "Inventing the AIDS Virus" that influenced South Africa's public health policy on AIDS, dramatically delaying epidemic control thereof. This also makes it important to stress the peril of both conservative and generalist approaches to the fertility transition. An instance of the former viewpoint is the last round of the UN projections (UN, 2015), which gave up including the possible feedbacks of HIV on fertility in SSA because of the lack of a conceptual model for embedding the resulting complicated relationships. Instead, an instance of the latter viewpoint is the large-scale approach – including all countries from the developing world – relating the adjusted "conception" rate with the GDP growth rate, as in Chatterjee and Vogl (2018), who concluded there was a large-scale escape from the Malthusian trap. In our opinion, their conclusion straightforwardly follows from the fact that fertility decline is essentially – over appropriate time scales – an almost universal phenomenon. This, however, currently has only one major, but dramatically important, exception: SSA countries with large HIV epidemics.

In tackling such complex scenarios, the precautionary principle should be the main driver of policy actions in SSA (May and Turbat, 2017). Unlike Young (2005), we believe that the HIV/AIDS epidemic is a humanitarian *and* economic disaster that should receive the highest priority amongst policy makers.

Acknowledgements The authors warmly thank two anonymous reviewers of the journal, whose useful points allowed us to greatly improve the content and exposition of the paper. The authors also acknowledge Oded Galor, seminar participants at La Sapienza University of Rome (May 2018), conference participants at the 16th Nordic Conference in Development Economics 2017 (12-13 June, University of Gothenburg), NED-CICSE 2017 (7-9 September, University of Pisa, SIE 2017 (19-21 October, University of Calabria) and LAGV 2018 (25-26 June, Aix-en-Provence) for useful comments and suggestions on an earlier draft. Piero Manfredi contributed to this research in

his position as scientific advisor of the European Research Council Grant Agreement 283955, "The impact of DEmographic Changes on Infectious DisEases transmission and control in middle- and low-income countries (DECIDE)", FP7/2007-2013. Usual disclaimers apply.

Conflict of Interest The authors declare that they have no conflict of interest.

References

- 1. Akbulut-Yuksel, Mevlude and Belgi Turan (2013) Left behind: intergenerational transmission of human capital in the midst of HIV/AIDS. *Journal of Population Economics* 26(4), 1523–1547.
- 2. Aksan, Anna-Maria and Shankha Chakraborty (2014) Mortality versus morbidity in the demographic transition. *European Economic Review* 70, 470–492.
- 3. Andreoni, James (1989) Giving with impure altruism: applications to charity and Ricardian equivalence. *Journal of Political Economy* 97(6), 1447–1458.
- 4. Azomahou, Théophile T., Raouf Boucekkine and Bity Diene (2016) HIV/AIDS and development: a reappraisal of the productivity and factor accumulation effects. *American Economic Review* 106(5), 472–477.
- 5. Barro, Robert J. (1974) Are government bonds net wealth? *Journal of Political Economy* 82(6), 1095–1117.
- 6. Barro, Robert J. and Gary S. Becker (1989) Fertility choice in a model of economic growth. *Econometrica* 57(2), 481–501.
- 7. Becker, Gary S. and Casey B. Mulligan (1997) The endogenous determination of time preference. *Quarterly Journal of Economics* 112(3), 729–758.
- 8. Becker, Gary S., Kevin M. Murphy and Robert Tamura (1990) Human capital, fertility, and economic growth. *Journal of Political Economy* 98(5), S12–S37.
- 9. Bell, Clive and Hans Gersbach (2013) Growth and enduring epidemic diseases. *Journal of Economic Dynamic and Control* 37(10), 2083–2103.
- 10. Bhattacharya, Joydeep and Shankha Chakraborty (2017) Contraception and the demographic transition. *Economic Journal* 127(606), 2263–2301.
- 11. Blackburn, Keith and Giam Pietro Cipriani (2002) A model of longevity, fertility and growth. *Journal of Economic Dynamic and Control* 26(2), 187–204.
- 12. Bloom, David E. and David Canning (2004) The health and wealth of Africa. *World Economics* 5(2), 57–81.
- 13. Bongaarts, John and John B. Casterline (2012) Fertility transition: is Sub-Saharan Africa different? *Population and Development Review* 38(Suppl. 1), 153–168.

- 14. Boserup, Ester (1981) Population and Technological Change: A Study of Long-Term Trends. University of Chicago Press, Chicago.
- 15. Boucekkine, Raouf and Jean-Pierre Laffargue (2010) On the distributional consequences of epidemics. *Journal of Economic Dynamic and Control* 34(2), 231–245.
- 16. Boucekkine, Raouf, Rodolphe Desbordes and Hélène Latzer (2009) How do epidemics induce behavioral changes? *Journal of Economic Growth* 14(3), 233–264.
- 17. Bulatao, Rodolfo A. and John B. Casterline (2001) Global Fertility Transition. *Population and Development Review* 27(Suppl.), Population Council, New York (NY).
- 18. Caldwell, John C., Pat Caldwell, and Pat Quiggin (1989) The Social Context of AIDS in sub-Saharan Africa. *Population and Development Review* 15(2), 185–234.
- 19. Castro, Ruben, Jere R. Behrman and Hans-Peter Kohler (2015) Perception of HIV risk and the quantity and quality of children: the case of rural Malawi. *Journal of Population Economics* 28(1), 113–132.
- 20. Cervellati, Matteo and Uwe Sunde (2005) Human capital formation, life expectancy, and the process of development. *American Economic Review* 95(5), 1653–1672.
- 21. Cervellati, Matteo and Uwe Sunde (2011) Life expectancy and economic growth: the role of the demographic transition. *Journal of Economic Growth* 16(2), 99–133.
- 22. Chakraborty, Shankha (2004) Endogenous lifetime and economic growth. *Journal of Economic Theory* 116(1), 119–137.
- 23. Chakraborty, Shankha, Chris Papageorgiou and Fidel Pérez Sebastián (2010) Diseases, infection dynamics and development. *Journal of Monetary Economics* 57(7), 859–872.
- 24. Chakraborty, Shankha, Chris Papageorgiou and Fidel Pérez Sebastián (2016) Health cycles and health transitions. *Macroeconomic Dynamics* 20(1), 189–213.
- 25. Chatterjee, Shoumitro and Tom Vogl (2018) Escaping Malthus: economic growth and fertility change in the developing world. *American Economic Review* 108(6), 1440–1467.
- 26. Chesnais, Jean-Claude (1987) The Demographic Transition. Oxford University Press, Oxford, London.
- 27. Chin, Yoo-Mi and Nicholas Wilson (2018) Disease risk and fertility: evidence from the HIV/AIDS pandemic. *Journal of Population Economics* 31(2), 429–451.
- 28. Constant, Karine (2018) Environmental policy and human capital inequality: a matter of life and death. *Journal of Environmental Economics and Management*, forthcoming.
- 29. Corrigan, Paul, Gerhard Glomm and Fabio Mendez (2005) AIDS crisis and growth. *Journal of Development Economics* 77(1), 107–124.

- 30. de la Croix, David and Matthias Doepke (2003) Inequality and growth. Why differential fertility matters. *American Economic Review* 93(4), 1091–1113.
- 31. de la Croix, David and Matthias Doepke (2004) Public versus private education when differential fertility matters. *Journal of Development Economics* 73(2), 607–629.
- 32. Doepke, Matthias (2005) Child mortality and fertility decline: does the Barro-Becker model fit the facts? *Journal of Population Economics* 18(2), 337–366.
- 33. Durevall, Dick and Annika Lindskog (2011) Uncovering the impact of the HIV epidemic on fertility in Sub-Saharan Africa: the case of Malawi. *Journal of Population Economics* 24(2):629–655.
- 34. Durevall, Dick and Annika Lindskog (2016) Adult mortality, AIDS, and fertility in rural Malawi. *Developing Economies* 54(3), 215–242.
- 35. Easterly, William and Ross Levine (1997) Africa's growth tragedy: policies and ethnic divisions. *Quarterly Journal of Economics* 112(4), 1203–1250.
- 36. Epstein, Helen (2007) The Invisible Cure. Picador (New York).
- 37. Ferreira, Pedro Cavalcanti, Samuel Pessôa and Marcelo Rodrigues Dos Santos (2011) The impact of AIDS on income and human capital. *Economic Inquiry* 49(4), 1104–1116.
- 38. Fiaschi, Davide and Tamara Fioroni (2019) Transition to modern growth in Great Britain: the role of technological progress, adult mortality and factor accumulation. *Structural Change and Economic Dynamics*, forthcoming.
- 39. Fink, Günther and Sebastian Linnemayr (2008) HIV, education and fertility: long term evidence from Sub-Saharan Africa. Harvard School of Public Health Working Paper.
- 40. Fink Günther and Sebastian Linnemayr (2013) HIV does matter for fertility: human capital, mortality and family size. Program on the Global Demography of Aging Working Paper No. 109 http://www.hsph.harvard.edu/pgda/working.htm.
- 41. Fioroni, Tamara (2010) Child mortality and fertility: public vs private education. *Journal of Population Economics* 23(1), 73–97.
- 42. Fogel, Robert W. (2004) The Escape from Hunger and Premature Death. Cambridge University Press, New York (NY).
- 43. Fortson, Jane G. (2009) HIV/AIDS and fertility. *American Economic Journal: Applied Economics* 1(3), 170–194.
- 44. Fortson, Jane G. (2011) Mortality risk and human capital investment: the impact of HIV/AIDS in Sub-Saharan Africa. *Review of Economics and Statistics* 93(1), 1–15.

- 45. Galor, Oded (2005) From stagnation to growth: unified growth theory. In: Aghion, Philippe and Steven N. Durlauf (eds.), Handbook of Economic Growth, Elsevier, Amsterdam, 171–293.
- 46. Galor, Oded (2011) Unified Growth Theory. Princeton University Press, Princeton.
- 47. Galor, Oded and David N. Weil (1996) The gender gap, fertility, and growth. *American Economic Review* 86(3), 374–387.
- 48. Galor, Oded and David N. Weil (2000) Population, technology, and growth: from Malthusian stagnation to the Demographic Transition and beyond. *American Economic Review* 90(4), 806–828.
- 49. Gori, Luca, Piero Manfredi and Mauro Sodini (2019) A parsimonious model of longevity, fertility, HIV transmission and development. *Macroeconomic Dynamics*, forthcoming, doi:10.1017/S1365100519000609.
- 50. Green, Edward C., Daniel T. Halperin, Vinand Nantulya and Janice A. Hogle (2006) Uganda's HIV prevention success: the role of sexual behavior change and the national response. *AIDS and Behavior* 10(4), 335–346.
- 51. Greenwood, Jeremy, Philipp Kircher, Cezar Santos and Michèle Tertilt (2013) An equilibrium model of the African HIV/AIDS epidemic. NBER Working Paper No. 18953.
- 52. Halperin, Daniel T., Owen Mugurungi, Timothy B. Hallett, Backson Muchini, Bruce Campbell, Tapuwa Magure, Clemens Benedikt and Simon Gregson (2013) A surprising prevention success: why did the HIV epidemic decline in Zimbabwe? *Plos Medicine* 8(2):e1000414.
- 53. Haveman, Robert and Barbara Wolfe (1995) The determinants of children's attainments: a review of methods and findings. *Journal of Economic Literature* 33(4):1829–1878.
- 54. IHME (2013) Institute for Health Metrics and Evaluation, Human Development Network, The World Bank. The Global Burden of Disease: Generating Evidence, Guiding Policy: Sub-Saharan Africa Regional Edition. Seattle (WA).
- 55. IMF (2015) International Monetary Fund Regional Economic Outlook: World Economic and Financial Survey. Chapter 3, Inequality and economic outcomes in Sub-Saharan Africa.
- 56. Juhn Chinhui, Sebnem Kalemli-Ozcan and Belgi Turan (2013) HIV and fertility in Africa: first evidence from population-based surveys. *Journal of Population Economics* 26(3), 835–853.
- 57. Kalemli-Ozcan, Sebnem (2002) Does the mortality decline promote economic growth? *Journal of Economic Growth* 7(4), 411–439.
- 58. Kalemli-Ozcan, Sebnem (2003) A stochastic model of mortality, fertility, and human capital investment. *Journal of Development Economics* 70(1), 103–118.

- 59. Kalemli-Ozcan, Sebnem (2006) AIDS, "reversal" of the demographic transition and economic development: evidence from Africa. NBER Working Paper No. 12181.
- 60. Kalemli-Ozcan, Sebnem (2012) AIDS, "reversal" of the demographic transition and economic development: evidence from Africa. *Journal of Population Economics* 25(3), 871–897.
- 61. Kalemli-Ozcan, Sebnem and Belgi Turan (2011) HIV and fertility revisited. *Journal of Development Economics* 96(1), 61–65.
- 62. Lagerlöf, Nils-Petter (2006) The Galor-Weil model revisited: a quantitative exercise. *Review of Economic Dynamics* 9(1), 116–142.
- 63. Livi-Bacci, Massimo (2017) A Concise History of World Population, 6th ed. Wiley, Malden.
- 64. Lorentzen, Peter, John McMillan and Romain Wacziarg (2008) Death and development. *Journal of Economic Growth* 13(2), 81–124.
- 65. May, John F. and Vincent Turbat (2017) The demographic dividend in Sub-Saharan Africa: two issues that need more attention. *Journal of Demographic Economics* 83(1), 77–84.
- 66. Momota, Akira, Ken Tabata and Koichi Futagami (2005) Infectious disease and preventive behavior in an overlapping generations model. *Journal of Economic Dynamics and Control* 29(10), 1673–1700.
- 67. Noël-Miller, Claire M. (2003) Concern regarding the HIV/AIDS epidemic and individual childbearing: evidence from rural Malawi. *Demographic Research*, Special Collection 1(10), 319–348.
- 68. Peters, Pauline A., Peter A. Walker and Daimon Kambewa (2008) Striving for normality in a time of AIDS in Malawi. *Journal of Modern African Studies* 46(4), 659–687.
- 69. Prettner Klaus and Holger Strulik (2017) It's a sin? Contraceptive use, religious beliefs, and long-run economic development. *Review of Development Economics* 21(3), 543–566.
- 70. Shafer, Leigh Anne, Samuel Biraro, Jessica Nakiyingi-Miiro, Anatoli Kamali, Duncan Ssematimba, Joseph Ouma, Amato Ojwiya, Peter Hughes, Lieve Van der Paal, Jimmy Whitworth, Alex Opio and Heiner Grosskurth (2008) HIV prevalence and incidence are no longer falling in southwest Uganda: evidence from a rural population cohort 1989-2005. *AIDS*. 22(13), 1641–1649.
- 71. Shapira, Gil (2017) How subjective beliefs about HIV infection affect life-cycle fertility: evidence from rural Malawi. *Journal of Human Resources* 52(3), 680–718.
- 72. Soares, Rodrigo R. (2005) Mortality reductions, educational attainment, and fertility choice. *American Economic Review* 95(3), 580–601.
- 73. Solow, Robert M. (1956) A contribution to the theory of economic growth. *Quarterly Journal of Economics* 70(1), 65–94.

- 74. Tabata, Ken (2003) Inverted U-shaped fertility dynamics, the poverty trap and growth. *Economics Letters* 81(2), 241–248.
- 75. Tamura, Robert (2006) Human capital and economic development. *Journal of Development Economics* 79(1), 26–72.
- 76. Ueyama, Mika and Futoshi Yamauchi (2009) Marriage behavior response to prime-age adult mortality: evidence from Malawi. *Demography* 46(1):43–63.
- 77. UN (2015) World population prospects: the 2015 revision. Methodology, United Nations.
- 78. UNAIDS (2017) Global Aids Update. http://www.unaids.org.
- 79. Weil, David N. (2017) Gyrations in African mortality and their effect on economic growth. *Journal of Demographic Economics* 83(1) 103–110.
- 80. World Bank (2016) World Bank Indicators.
- 81. WHO (2016) World Health Organization Progress Report 2016, http://www.who.org.
- 82. Yakita, Akira (2010) Human capital accumulation, fertility and economic development. *Journal of Economics* 99(2), 97–116.
- 83. Yamano, Takashi and Thomas S. Jayne (2005) Working-age adult mortality and primary school attendance in rural Kenya. *Economic Development and Cultural Change* 53(3), 619–654.
- 84. Young, Alwyn (2005) The gift of the dying: the tragedy of AIDS and the welfare of future African generations. *Quarterly Journal of Economics* 120(2), 423–466.
- 85. Young, Alwyn (2007) In sorrow to bring forth children: fertility amidst the plague of HIV. *Journal of Economic Growth* 12(4), 283–327.
- 86. Zhang, Jie and Junsen Zhang (2005) The effect of life expectancy on fertility, saving, schooling and economic growth: theory and evidence. *Scandinavian Journal of Economics* 107(1), 45–66.